

**(** 





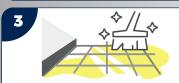
# **ProFloor Cleaning** Best practice guide



Pour 120ml Cif Power Cleaner Degreaser into a bucket filled with 6 litres of clean, warm water.

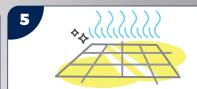








Rinse well with clean water and remove excess wa with a squeegee or a mop and empty into drain o dry it using a dry mop. Then rinse with water and remove excess if needed, and allow to air dry.



Let your floor dry completely before walking on it to avoid slips. Then remove the wet floor sign.





Pour 80-160 ml of Cif Oxy-Gel into a bucket filled with 8 litres of clean, warm water.



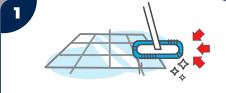


Pour 80-160ml Cif All Purpose Cleaner lemon into a bucket filled with 8 litres of clean, warm water.

### **WOODEN FLOOR**



Pour 60ml of Cif Wood Floor Cleaner into a bucket filled with 5 litres of clean, warm water.



Sweep, dry mop or vacuum the area first



Put out a wet floor sign



Apply the solution with a mop using "figure of eight strokes" with overlapping passes to cover all the area.





Rinse the mop frequently and change solution when it becomes cool or dirty. Take care not to over wet

When finished, allow floor to air dry, or dry it using a dry mop. Let your floor dry completely before walking on it to avoid slips.

Shhhhhh





Allow your floor to air dry completely before removing the wet floor sign and allowing foot traffic.

### **PRODUCTS**





CIF OXY-GEL ALL PURPOSE CLEANER





CIF WOOD FLOOR









SAFETY

## **ProTip**

By positioning the bucket behind the line of work and starting at the far corner of the room, working backward toward the room exit, you aren't forced to walk on newly mopped surfaces creating footprints.

## **EQUIPMENT**













## www.proformula.com

Cif is a trademark of Unilever, used by Diversey under license © 2017 Diversey, Inc. All Rights Reserved. 65510 en 12/17







•





